

DC to AC Inverters Connector type, Dimming, 4W, for 1 Bulb

Conformity to RoHS Directive

CXA Series CXA-L0605-VJL

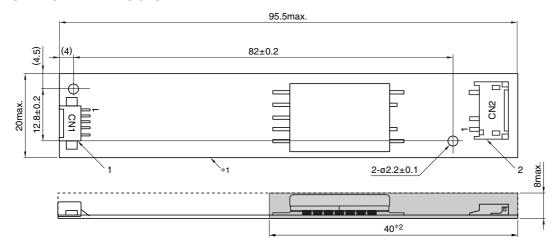
FEATURES

- The CXA-L0605-VJL is an inverter for cold cathode fluorescent lamps and features a built-in dimmer.
- Because they employ advanced output current control, fluctuations in input voltage, load, and distributed capacitance have virtually no effect on brightness.
- Output open and short circuit conditions result in no damage, heat generation, or other difficulties.
- Safe design that includes a built-in overcurrent protection element.
- Insulation is simplified due to flat backside surface of board.
- The high-voltage terminals and patterns are coated with silicone so as to avoid the defects caused by dust.
- It is a product conforming to RoHS directive.

TEMPERATURE AND HUMIDITY RANGES

(°C) Storage –20 to +85 Humidity range(%)RH 95max. [Maximum wet-bulb temperature 38°C]	Temperature range	Operating	0 to +60
Humidity range(%)RH	(°C)	Storage	–20 to +85
	Humidity range(%)RH		95max. [Maximum wet-bulb temperature 38°C]

SHAPES AND DIMENSIONS



- *1 Substrate(PWB: Printed wiring board): Flame retardant material UL94V-0(FR-4 or CEM-3) t=1mm
- Weight: 14.5g typ.
- *2 : High-voltage generator (The entire surface within a range of 40mm away from the end of the base in the output)

Dimensions in mm

		Connector manufacturer's company and t	Symbol		
1	Input connector	Molex Japan Co., Ltd.	53261-0571	CN1	
2	Output connector	Japan Solderless Terminal Co., Ltd.	SM02(8.0)B-BHS-1	CN2	

TERMINAL NUMBERS AND FUNCTIONS

CN1

Terminal No.	Functions	Symbol
CN1-1	Input voltage Edc: 4.75 to 5.25V 5V[nom.]	Vin
CN1-2	0V	GND
CN1-3	Remote voltage Edc 0V: off/5 to 5.25V:on	Vrmt
CN1-4	Brightness dimmer voltage* Edc: 0 to 3V(Maximum brightness on 0V)	Vbr
CN1-5	Used in the internal circuits, do not connect.	N.C.

^{*} Brightness can be controlled by adjusting Vbr within a range of 0 to 3V.

CN₂

Terminal No.	Functions		Symbol
CN2-1	Output[High voltage] Irms	3 to 6mA	VHIGH
CN2-2	_	_	N.C.
CN2-3	Output[Low voltage]	(2V)	VLOW

[•] Conformity to RoHS Directive: This means that, in conformity with EU Directive 2002/95/EC, lead, cadmium, mercury, hexavalent chromium, and specific bromine-based flame retardants, PBB and PBDE, have not been used, except for exempted applications.

[•] All specifications are subject to change without notice.

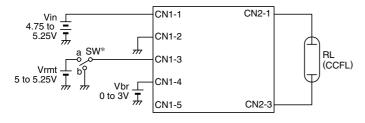


CXA-L0605-VJL

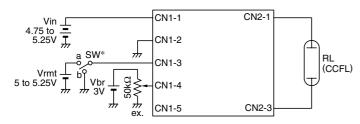
ELECTRICAL CHARACTERISTICS

Items	Unit S	Cumbal	Specific	Specifications		Condition	Conditions			
iteris	Offic	Jnit Symbol	min.	typ.	max.	Vin(V)	Vbr(V)	Ta(°C)	RL(kΩ)	Brightness
			5.3	6	6.7	5±0.25	0	0 to 60	70 to 90	Maximum
Output current Irms	mA	lout	5.4	6	6.6	5±0.25	0	23±5	80	Maximum
			2.5	3	3.5	5±0.25	3	0 to 60	226	Minimum
Input current Idc	Α	lin	_	0.7	0.8	5	0	23±5	80	
Oscillation frequency	kHz	FL	35	45	55	5±0.25	0	0 to 60	70 to 90	
Open circuit output voltage Erms	V	Vopen	1500	1700	_	5±0.25	0	0 to 60	∞	

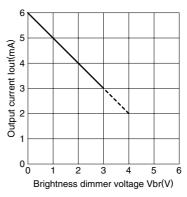
TYPICAL CONNECTIONS EXAMPLE OF VOLTAGE DIMMER CONTROL



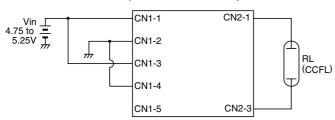
EXAMPLE OF POTENTIOMETER DIMMER CONTROL



BRIGHTNESS DIMMER VOLTAGE-OUTPUT CURRENT CHARACTERISTICS



NO DIMMER CONTROL(BRIGHTNESS MAX.)



* SW a:on, b:off



[•] All specifications are subject to change without notice.