# Simple, 220V, 20mA, Temperature-Compensated, Constant Current, LED Driver IC

#### **Features**

- ► 5.0 to 220V operating range (V<sub>A-B</sub>)
- ▶ 20mA ±10% at 5.0 160V
- ▶ 0.01% / °C typical temperature coefficient
- ▶ Available in TO-252 (D-PAK) and TO-220 packages
- Can be paralleled for higher current

#### **Applications**

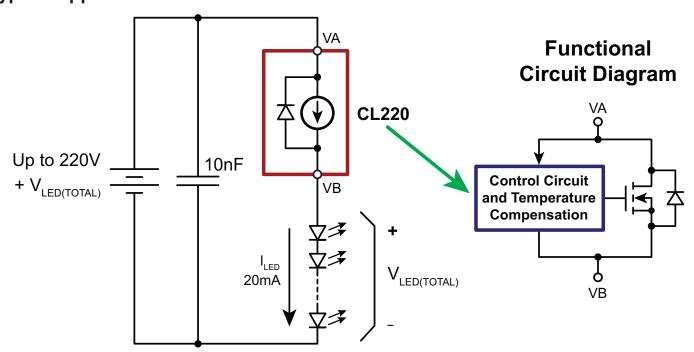
- Industrial lamp indicators
- Signage
- Accent lighting
- Constant current source
- Constant current sink

#### **General Description**

The Supertex CL220 is a high voltage, temperature-compensated, 20mA constant current regulator. The device operates at up to 220V, and is accurate to ±10% over a 5.0 - 160V range. The device can be used as a two terminal constant current source or constant current sink.

A typical application for the CL220 is to drive LEDs with a constant current of 20mA. Multiple CL220s can also be used in parallel to provide higher currents such as 40mA, 60mA, 80mA, and so on. The device is available in the TO-252 (D-PAK) and TO-220 packages.

## **Typical Application Circuit**



#### **Ordering Information**

Device	Package Options										
Device	TO-252 (D-PAK)	TO-220									
CL220	CL220K4-G	CL220N5-G									

-G indicates package is RoHS compliant ('Green')







#### **Absolute Maximum Ratings**

Parameter	Value
Operating voltage, V <sub>A-B</sub>	240V
Operating junction temperature, T <sub>J</sub>	-40°C to +125°C
Storage temperature, T <sub>s</sub>	-55°C to +150°C

Absolute Maximum Ratings are those values beyond which damage to the device may occur. Functional operation under these conditions is not implied. Continuous operation of the device at the absolute rating level may affect device reliability. All voltages are referenced to device ground.


## **Pin Designation**

Pin	Description
VA	Current flows into this pin.
VB	Current flows out of this pin.

## **Pin Configurations**







**TO-220** (front view)

#### **Product Marking**



YY = Year Sealed WW = Week Sealed L = Lot Number \_ = "Green" Packaging

Packages may or may not include the following marks: Si or



TO-252 (D-PAK)



L = Lot Number YY = Year Sealed WW = Week Sealed \_ = "Green" Packaging

Packages may or may not include the following marks: Si or

TO-220

## Thermal Characteristics Guaranteed by design – not production tested

Sym	Parameter		Min	Тур	Max	Units	Conditions
0	Thermal resistance,	TO-252 (D-PAK)	-	6.3	-	°C/W	
$\theta_{jc}$	junction to case	TO-220	-	8.3	-	30/00	
	Thermal resistance,	TO-252 (D-PAK)	-	78	-	°C/W	Soldered to 2.0cm <sup>2</sup> exposed copper
$ heta_{ja}$	junction to ambient	TO-220	-	70	-	~C/VV	free air area

#### Electrical Characteristics (T,= 25°C unless otherwise specified)

Sym	Parameter	Min	Тур	Max	Units	Conditions
V <sub>A-B</sub>	Operating voltage	5.0	-	220	V	
$\Delta I_{A-B}/\Delta T$	I <sub>A-B</sub> temperature coefficient	-	0.01	-	%/°C	$V_{A-B} = 45V, T_j = -40^{\circ}C \text{ to } +100^{\circ}C$
R <sub>A-B</sub>	Dynamic resistance	-	300	-	kΩ	
		18	20	22		V <sub>AB</sub> = 4.0 - 160V
l <sub>AB</sub>	Output current	18	-	25	mA	V <sub>AB</sub> = 160 - 220V (Fig. 4)
		-	-	22		V <sub>AB</sub> = 0 - 4.0V
I <sub>os</sub>	Turn-on overshoot current	-	25	-	mA	V <sub>T</sub> = 45V (Fig. 5)
t <sub>os</sub>	Overshoot duration	-	1	-	μs	V <sub>T</sub> = 45V (Fig. 5)
t <sub>DLY</sub>	Turn-on delay	-	10	-	μs	V <sub>T</sub> = 45V (Fig. 5)
t <sub>RISE</sub>	Turn-on rise time	-	200	-	ns	V <sub>T</sub> = 45V (Fig. 5)

Fig. 1 Functional Circuit Diagram

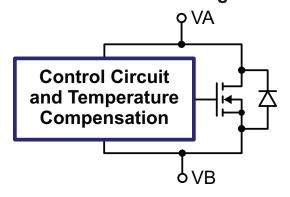


Fig. 2 Equivalent Block Diagram

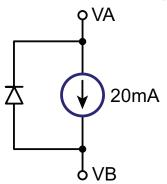


Fig. 3 Temperature Characteristics

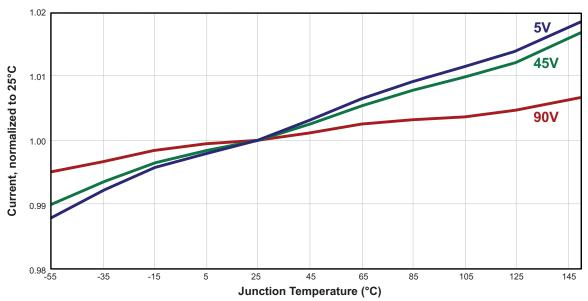


Fig. 4 Output Characteristics

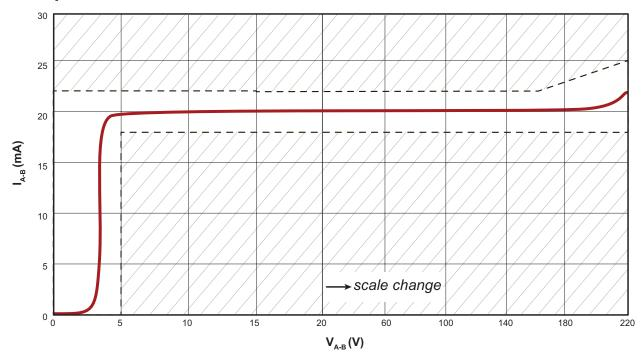


Fig. 5 Timing Diagram

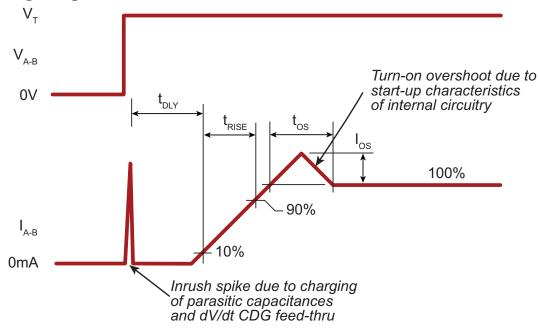


Fig. 6 Timing Test Circuit

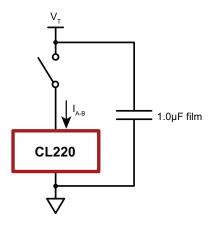


Fig. 7 CL220 for Multiple LED Strings

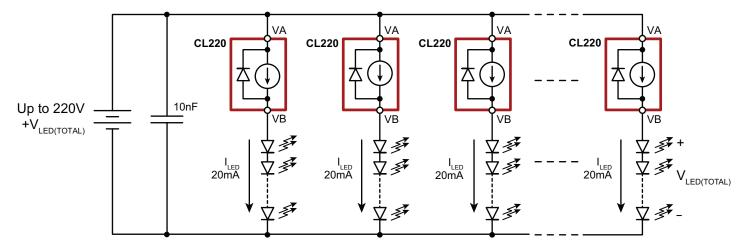
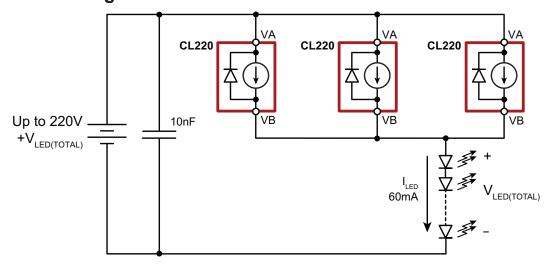
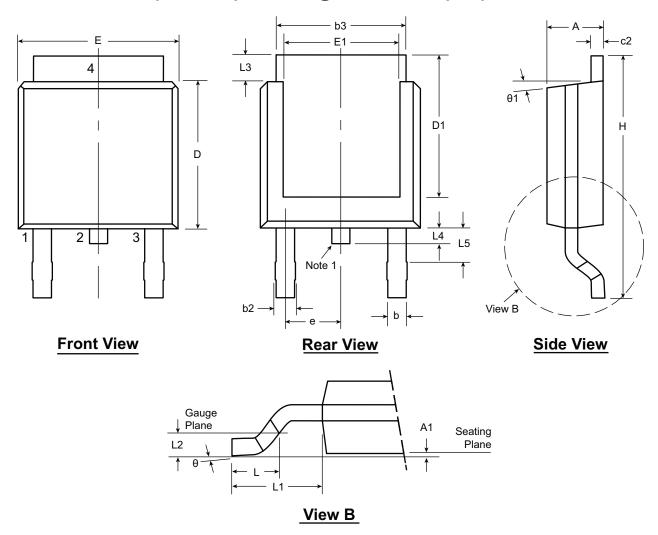


Fig. 8 CL220 for Higher Current



# 3-Lead TO-252 (D-PAK) Package Outline (K4)



#### Note:

1. Although 4 terminal locations are shown, only 3 are functional. Lead number 2 was removed.

Symb	ol	A	A1	b	b2	b3	c2	D	D1	E	E1	е	Н	L	L1	L2	L3	L4	L5	θ	θ1
Dimen-	MIN	.086	.000*	.025	.030	.195	.018	.235	.205	.250	.170		.370	.055			.035	.025*	.035 <sup>†</sup>	00	00
sion	NOM	-	-	-	-	-	-	.240	-	-	-	.090 BSC	-	.060	.108 REF	.020 BSC	-	-	-	-	-
(inches)	MAX	.094	.005	.035	.045	.215	.035	.245	.217*	.265	.200*		.410	.070	11121		.050	.040	.060	10º	15º

JEDEC Registration TO-252, Variation AA, Issue E, June 2004.

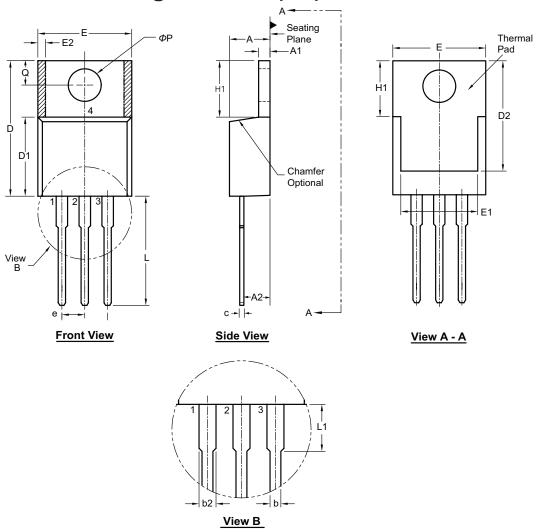
Drawings not to scale.

Supertex Doc. #: DSPD-3TO252K4, Version F040910.

<sup>\*</sup> This dimension is not specified in the JEDEC drawing.

<sup>†</sup> This dimension differs from the JEDEC drawing.

# 3-Lead TO-220 Package Outline (N5)



Symbo	ol	Α	A1	A2	b	b2	С	D	D1	D2	E	E1	E2	е	H1	L	L1	Q	ФΡ
sion N	MIN	.140	.020	.080	.015	.045	.012 <sup>†</sup>	.560	.326 <sup>†</sup>	.474 <sup>†</sup>	.380	.270	0.20*	.100 BSC	.230	.500	.200*	.100	.139
	NOM	-	-	-	.027	.057	-	-	-	-	-	-	-		-	-	-	-	-
	MAX	.190	.055	.120 <sup>†</sup>	.040	.070	.024	.650	.361 <sup>†</sup>	.507	.420	.350	.030		.270	.580	.250	.135	.161

JEDEC Registration TO-220, Variation AB, Issue K, April 2002.

Drawings not to scale.

Supertex Doc. #: DSPD-3TO220N5, Version C041009.

(The package drawings in this data sheet may not reflect the most current specifications. For the latest package outline information go to <a href="http://www.supertex.com/packaging.html">http://www.supertex.com/packaging.html</a>.)

**Supertex inc.** does not recommend the use of its products in life support applications, and will not knowingly sell them for use in such applications unless it receives an adequate "product liability indemnification insurance agreement." **Supertex inc.** does not assume responsibility for use of devices described, and limits its liability to the replacement of the devices determined defective due to workmanship. No responsibility is assumed for possible omissions and inaccuracies. Circuitry and specifications are subject to change without notice. For the latest product specifications refer to the **Supertex inc.** (website: http://www.supertex.com)

©2012 **Supertex inc.** All rights reserved. Unauthorized use or reproduction is prohibited.



<sup>\*</sup> This dimension is not specified in the JEDEC drawing.

<sup>†</sup> This dimension differs from the JEDEC drawing.