

LLSP-3T11-H

Spot Beam

High efficiency lens for LZP emitters

Key Features

- + 15 degree beam angle designed specifically for LED Engin LZP-00XX00 emitter series
- + LLSP-3T11-H lenses provide the highest quality and quantity of light in a beam
- + Maximum lux on target
- + Smooth light gradient eliminates hot spots and rings for superior intensity uniformity
- + Lens is available standard with holder that mounts easily to LuxiGen LZP MCPCBs
- + UL-rated optical grade PMMA lens material allows use of high current and temperature conditions
- Simple fastening of holder to PCB with appropriate adhesive, e.g. epoxy or polyurethane-based

Typical Applications

- + High and Low Bay Lighting
- Architectural Lighting
- + Entertainment
- Stage and Studio Lighting
- + Accent Lighting

Description

The proprietary 15° spot lens couples with the compact, high flux density LZP (24 or 25 die) LuxiGen emitter opening up new applications in stage and studio, architectural and down lighting. The TIR lens collimates the LED light into efficient, well-controlled light beams that maximize the usable lumens in the target area. Not only does this lighting solution provide the throw or distance required for these lighting applications, it does so with a smooth, high quality beam of superior intensity uniformity, color over angle mixing, and with an absence of discomfort glare or shadows. The form factor is five to six times smaller than other sources of similar luminous output. The LZP- series emitter / lens combination offers a compact optical solution with a homogeneous beam pattern and lumen and color consistency capable of replacing 35W Metal Halide lamps.

Optical Specification

	Beam angle FWHM ¹	Field angle ²	Optical efficiency ³	On axis intensity 4
Part number	degrees	degrees	%	Cd/lm
LLSP-3T11-H	15°	35°	85	8

Notes:

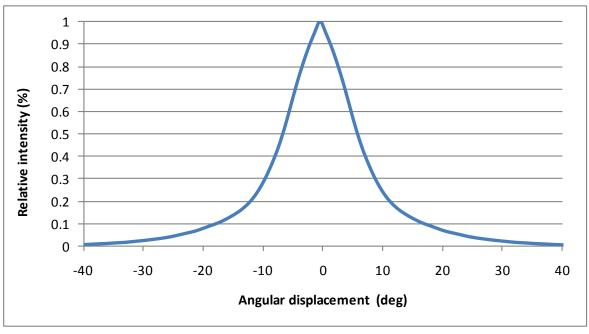
- 1. Beam angle is defined as the full width at 50% of the max intensity.
- 2. Field angle is defined as the full width at 10% of the max intensity.
- 3. Optical efficiency is defined as the ratio between the incoming flux and the outgoing flux.
- 4. On axis intensity is defined as the ratio between the total input lumen and the intensity in the optical center of the lens.

LLLSP-3T11-H Rev 09/11





Typical Relative Intensity over Angle



LLSP-3T11

General Characteristics

	Symbol	Value	Rating	Unit			
Mechanical							
Width holder		84.0	Typical	mm			
Height holder		52.2	Typical	mm			
Material							
lens		PMMA					
holder		Polycarbonate					
Optical							
Transmittance ¹ (>95%)	λ	410-900	Min-Max.	nm			
Environmental							
Storage Temperature	T _{stg}	-40 ~ +110	Min-Max.	°C			
Operating Temperature	T _{sol}	-40 ~ +110	Min-Max.	°C			

Notes:

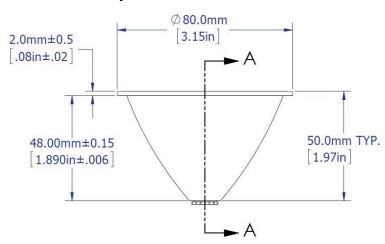
^{1.} It is not recommended to use the LZP UV emitter with the LLSP-3T11-H lens due to lower transmittance at wavelengths < 410nm. However the lens can be made of a special material for UV transmittance. Please contact LED Engin for more information.

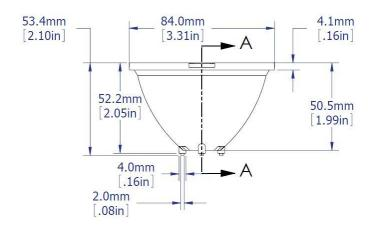


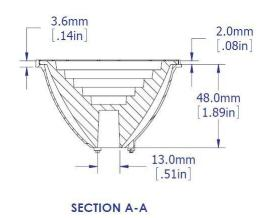
Mechanical dimensions

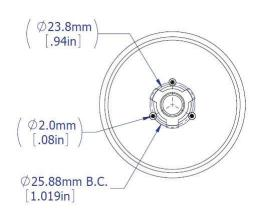
Lens with holder

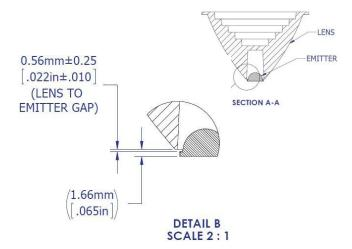
Lens only











LLLSP-3T11-H 3 Rev 09/11



Assembly instruction

Lens holders can be assembled to the PCB by using an epoxy or polyurethane-based adhesive (example; Dow Corning 3145 RTV).

Cyanoacrylate (superglue) adhesive should not be used to avoid contamination of the lens (blooming of the epoxy).

When integrating the lens into a fixture without the lens holder, special attention needs to be placed on maintaining the distance between the lens bottom and the emitter top. Variation in this distance will result in variation of the beam profile. See mechanical detail B. on previous page.

Lens Cleaning

Use a lint free soft cloth to dust off the lens. For deeper cleaning a solution of neutral detergent (like, dishwashing soap) can be used. Do not use any solvents or abrasive liquate/ fabric.



Company Information

LED Engin, based in California's Silicon Valley, specializes in ultra-bright, ultra compact solid state lighting solutions allowing lighting designers & engineers the freedom to create uncompromised yet energy efficient lighting experiences. Our LuxiGen™ Platform — an emitter and lens combination or integrated module solution, delivers superior flexibility in light output, ranging from 3w to 90w, a wide spectrum of available colors, including whites, multi-color and UV, and the ability to deliver upwards of 5,000 high quality lumens to a target. The small size, yet remarkably powerful output, allows for a previously unobtainable freedom of design wherever high-flux density, directional light is required.

LedEngin reserves the right to make changes to improve performance without notice.

Please contact <u>Sales@ledengin.com</u> or (408) 492-0620 for more information.