

August 2008

QEC112, QEC113 Plastic Infrared Light Emitting Diode

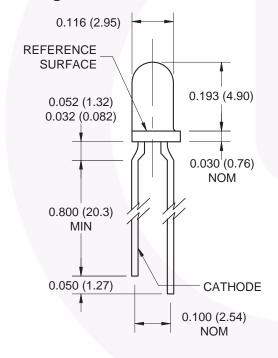
Features

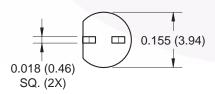
- λ = 940nm
- Chip material = GaAs
- Package type: T-1 (3 mm)
- Can be used with QSCXXX Photosensor
- Narrow Emission Angle, 8° at 80% intensity
- High Output Power
- Package material and color: Clear, peach tinted plastic

Description

The QEC11X is an 940nm GaAs LED encapsulated in a clear peach tinted, plastic T-1 package.

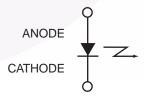
Package Dimensions







Schematic



Notes:

- 1. Dimensions of all drawings are in inches (mm).
- 2. Tolerance is ±0.010 (.25) on all non-nominal dimensions unless otherwise specified.

Absolute Maximum Ratings (T_A = 25°C unless otherwise specified)

Stresses exceeding the absolute maximum ratings may damage the device. The device may not function or be operable above the recommended operating conditions and stressing the parts to these levels is not recommended. In addition, extended exposure to stresses above the recommended operating conditions may affect device reliability. The absolute maximum ratings are stress ratings only.

| Symbol | Parameter | Rating | Units |
|--------------------|---|----------------|-------|
| T _{OPR} | Operating Temperature | -40 to +100 | °C |
| T _{STG} | Storage Temperature | -40 to +100 | °C |
| T _{SOL-I} | Soldering Temperature (Iron) ^(2,3,4) | 240 for 5 sec | °C |
| T _{SOL-F} | Soldering Temperature (Flow) ^(2,3) | 260 for 10 sec | °C |
| I _F | Continuous Forward Current | 50 | mA |
| V _R | Reverse Voltage | 5 | V |
| P _D | Power Dissipation ⁽¹⁾ | 100 | mW |

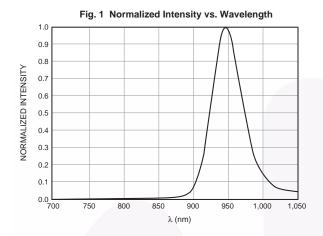
Notes:

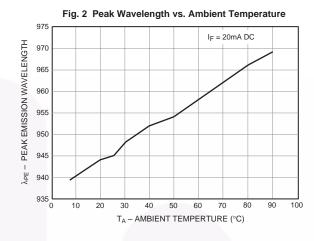
- 1. Derate power dissipation linearly 1.33mW/°C above 25°C.
- 2. RMA flux is recommended.
- 3. Methanol or isopropyl alcohols are recommended as cleaning agents.
- 4. Soldering iron 1/16" (1.6mm) minimum from housing.

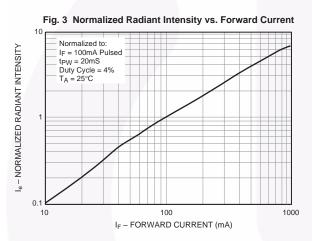
Electrical / Optical Characteristics (T_A = 25°C)

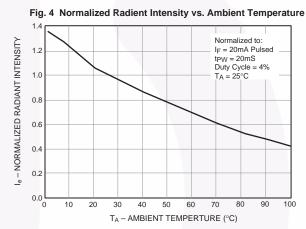
| Symbol | Parameter | Test Conditions | Min. | Тур. | Max. | Units |
|--------------------|--------------------------|--|------|------|------|-------|
| λ _{PE} | Peak Emission Wavelength | I _F = 100mA | | 940 | | nm |
| TC_λ | Temperature Coefficient | | | 0.3 | | nm/°C |
| 2⊖ ¹ /2 | Emission Angle | I _F = 100mA | | 18 | | 0 |
| V _F | Forward Voltage | $I_F = 100 \text{mA}, \text{ tp} = 20 \text{ms}$ | | | 1.5 | V |
| TC _{VF} | Temperature Coefficient | | | -2 | | mV/°C |
| I _R | Reverse Current | V _R = 5V | | | 10 | μA |
| I _E | Radiant Intensity QEC112 | I _F = 100mA, tp = 20ms | 6 | | 30 | mW/sr |
| I _E | Radiant Intensity QEC113 | $I_F = 100 \text{mA}, \text{ tp} = 20 \text{ms}$ | 14 | 40 | | mW/sr |
| TC _{IE} | Temperature Coefficient | | | -0.7 | | %/°C |
| t _r | Rise Time | I _F = 100mA | | 800 | | ns |
| t _f | Fall Time | | | 800 | | ns |
| Cj | Junction Capacitance | $V_R = 0V$ | | 14 | | pF |

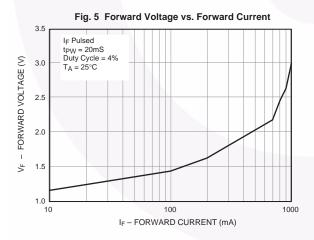
Typical Performance Curves

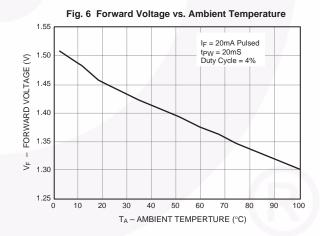






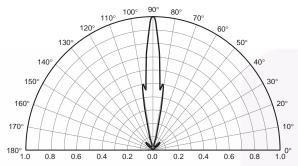


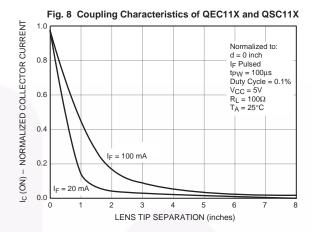




Typical Performance Curves (Continued)

Fig. 7 Radiation Diagram









TRADEMARKS

The following includes registered and unregistered trademarks and service marks, owned by Fairchild Semiconductor and/or its global subsidiaries, and is not intended to be an exhaustive list of all such trademarks.

Build it NowTM
CorePLUSTM
CorePOWERTM

CROSSVOLT™ CTL™

Current Transfer Logic™ EcoSPARK[®] EfficentMax™ EZSWITCH™ *

Fairchild[®]

Fairchild Semiconductor[®]
FACT Quiet Series[™]
FACT[®]

FAST[®]
FastvCore[™]
FlashWriter[®]*

F-PFS™ FRFET®

Global Power Resource

Green FPS™ Green FPS™ e-Series™

GTOTM
IntelliMAXTM
ISOPLANARTM
MegaBuckTM
MICROCOUPLERTM

MicroFET™
MicroPak™
MillerDrive™
MotionMax™
Motion-SPM™
OPTOLOGIC®
OPTOPLANAR®

PDP ∍PM™ Power-SPM™ PowerTrench®

Programmable Active Droop™

QFET[®]
QS™
Quiet Series™
RapidConfigure™

Saving our world, 1mW/W/kW at a time™

SmartMax™ SMART START™

SPM®
STEALTH™
SUPERSOT™-3
SUPERSOT™-6
SUPERSOT™-8
SUPERMSOT™-8
SUPERMSOT™-8
SUPERMSOT™-8
SYNCFET™
SYNCFET™
SYNCFET™

The Power Franchise®

the properties of the propert

SerDes*
UHC®
Ultra FRFET™
UniFET™
VCX™
VisualMax™

* EZSWITCH™ and FlashWriter® are trademarks of System General Corporation, used under license by Fairchild Semiconductor.

DISCLAIMER

FAIRCHILD SEMICONDUCTOR RESERVES THE RIGHT TO MAKE CHANGES WITHOUT FURTHER NOTICE TO ANY PRODUCTS HEREIN TO IMPROVE RELIABILITY, FUNCTION, OR DESIGN. FAIRCHILD DOES NOT ASSUME ANY LIABILITY ARISING OUT OF THE APPLICATION OR USE OF ANY PRODUCT OR CIRCUIT DESCRIBED HEREIN; NEITHER DOES IT CONVEY ANY LICENSE UNDER ITS PATENT RIGHTS, NOR THE RIGHTS OF OTHERS. THESE SPECIFICATIONS DO NOT EXPAND THE TERMS OF FAIRCHILD'S WORLDWIDE TERMS AND CONDITIONS, SPECIFICALLY THE WARRANTY THEREIN, WHICH COVERS THESE PRODUCTS.

LIFE SUPPORT POLICY

FAIRCHILD'S PRODUCTS ARE NOT AUTHORIZED FOR USE AS CRITICAL COMPONENTS IN LIFE SUPPORT DEVICES OR SYSTEMS WITHOUT THE EXPRESS WRITTEN APPROVAL OF FAIRCHILD SEMICONDUCTOR CORPORATION.

As used herein:

- Life support devices or systems are devices or systems which, (a) are
 intended for surgical implant into the body or (b) support or sustain life,
 and (c) whose failure to perform when properly used in accordance
 with instructions for use provided in the labeling, can be reasonably
 expected to result in a significant injury of the user.
- A critical component in any component of a life support, device, or system whose failure to perform can be reasonably expected to cause the failure of the life support device or system, or to affect its safety or effectiveness.

ANTI-COUNTERFEITING POLICY

Fairchild Semiconductor Corporation's Anti-Counterfeiting Policy. Fairchild's Anti-Counterfeiting Policy is also stated on our external website, www.fairchildsemi.com, under Sales Support.

Counterfeiting of semiconductor parts is a growing problem in the industry. All manufacturers of semiconductor products are experiencing counterfeiting of their parts. Customers who inadvertently purchase counterfeit parts experience many problems such as loss of brand reputation, substandard performance, failed applications, and increased cost of production and manufacturing delays. Fairchild is taking strong measures to protect ourselves and our customers from the proliferation of counterfeit parts. Fairchild strongly encourages customers to purchase Fairchild parts either directly from Fairchild or from Authorized Fairchild Distributors who are listed by country on our web page cited above. Products customers buy either from Fairchild directly or from Authorized Fairchild Distributors are genuine parts, have full traceability, meet Fairchild's quality standards for handling and storage and provide access to Fairchild's full range of up-to-date technical and product information. Fairchild and our Authorized Distributors will stand behind all warranties and will appropriately address any warranty issues that may arise. Fairchild will not provide any warranty coverage or other assistance for parts bought from Unauthorized Sources. Fairchild is committed to combat this global problem and encourage our customers to do their part in stopping this practice by buying direct or from authorized distributors.

PRODUCT STATUS DEFINITIONS

Definition of Terms

| Datasheet Identification | Product Status | Definition |
|---------------------------------|-----------------------|---|
| Advance Information | Formative / In Design | Datasheet contains the design specifications for product development. Specifications may change in any manner without notice. |
| Preliminary | First Production | Datasheet contains preliminary data; supplementary data will be published at a later date. Fairchild Semiconductor reserves the right to make changes at any time without notice to improve design. |
| No Identification Needed | Full Production | Datasheet contains final specifications. Fairchild Semiconductor reserves the right to make changes at any time without notice to improve the design. |
| Obsolete | Not In Production | Datasheet contains specifications on a product that is discontinued by Fairchild Semiconductor. The datasheet is for reference information only. |

Rev. 136