

Rev. V2

#### **Features**

- · Ideal for PHS Applications
- Linear Output Power: +24 dBm Typical @ 3.6 V
- Small Signal Gain: 36 dB Typical
- Low Current: 200 mA at +21 dBm Pout
- Passes 1KV ESD rating
- Micro-Amp Shutdown
- Operates from 2.8 V to 4.2 V
- Lead-Free 3 mm, 12-Lead PQFN Package
- 100% Matte Tin Plating over Copper
- Halogen-Free "Green" Mold Compound
- RoHS\* Compliant and 260°C Reflow Compatible

## Description

The MAAP-000082 is a three stage power amplifier designed for PHS applications. This power amplifier is packaged in a lead-free standard outline 3 mm, 12-lead PQFN plastic package.

# Ordering Information<sup>1,2</sup>

Part Number	Package
MAAP-000082-TR3000	3000 piece reel
MAAP-000082-001SMB	Sample Test Board 1880 - 1930 MHz Tuning

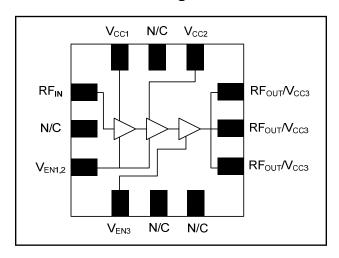
- 1. Reference Application Note M513 for reel size information.
- 2. All sample boards include 5 loose parts.

# **Absolute Maximum Ratings** 3,4

Parameter	Absolute Maximum
Input Power	0 dBm
Operating Supply Voltage	+4.2 Volts
Operating Control Voltage	+3.0 Volts
Operating Temperature	-40°C to +85°C
Channel Temperature	+150 °C
Storage Temperature	-50°C to +150°C

- 3. Exceeding any one or combination of these limits may cause permanent damage to this device.
- M/A-COM does not recommend sustained operation near these survivability limits.

## **Functional Block Diagram**



## **Pin Configuration**

Pin No.	Pin Name	Description
1	RF <sub>IN</sub>	RF Input
2	N/C	No Connection
3	V <sub>EN1,2</sub>	Power Enable
4	V <sub>EN3</sub>	Power Enable
5	N/C	No Connection
6	N/C	No Connection
7	RF <sub>OUT</sub> / V <sub>CC3</sub>	RF Output, 3rd Stage Supply
8	RF <sub>OUT</sub> / V <sub>CC3</sub>	RF Output, 3rd Stage Supply
9	RF <sub>OUT</sub> / V <sub>CC3</sub>	RF Output, 3rd Stage Supply
10	V <sub>CC2</sub>	2nd Stage Supply
11	N/C	No Connection
12	V <sub>CC1</sub>	1st Stage Supply
Pad⁵	GND	RF & DC Ground

The exposed pad centered on the package bottom must be connected to RF and DC ground.

<sup>\*</sup> Restrictions on Hazardous Substances, European Union Directive 2002/95/EC.

North America Tel: 800.366.2266 / Fax: 978.366.2266

<sup>•</sup> Europe Tel: 44.1908.574.200 / Fax: 44.1908.574.300

Asia/Pacific Tel: 81.44.844.8296 / Fax: 81.44.844.8298
 Visit www.macomtech.com for additional data sheets and product information.

# MAAP-000082



PHS Power Amplifier 1880 - 1930 MHz

Rev. V2

# Electrical Specifications: F = 1905 MHz, $T_A$ = +25 °C, $V_{CC}$ = 3.6 V, $V_{EN}$ = 3.0 V, $Z_O$ = 50 $\Omega$

Parameter	Test Conditions	Units	Min.	Тур.	Max.
Gain	P <sub>OUT</sub> = +21 dBm	dB	34	36	38
Input Return Loss	_	dB	_	15	_
ACPR	$P_{OUT}$ = +21 dBm, 600 KHz offset $P_{OUT}$ = +24 dBm, 600 KHz offset	dBc dBc	_	-63 -60	-60 —
ALT	P <sub>OUT</sub> = +21 dBm, 900 KHz offset P <sub>OUT</sub> = +24 dBm, 900 KHz offset	dBc dBc	_	-72 -70	-69 —
P1dB	_	dBm	_	26.5	_
PAE	$P_{OUT}$ = +21 dBm $P_{OUT}$ = +24 dBm	% %	_	17 25	_
Operating Current	$P_{OUT}$ = +21 dBm $P_{OUT}$ = +24 dBm	mA mA	_	200 280	240 —
Idle Current	No RF applied	mA	_	90	150
Current, Off	V <sub>EN</sub> = 0 V	μA	_	3	_
Enable Current	V <sub>EN</sub> = 3.0 V	mA	_	4	_
Forward Isolation	V <sub>EN</sub> = 0 V	dB	_	39	_
Stability	P <sub>OUT</sub> <27 dBm, VSWR < 4:1 -20°C < T <sub>A</sub> < +70°C		All s	spurs < -60	dBc

## **Handling Procedures**

Please observe the following precautions to avoid damage:

## **Static Sensitivity**

Silicon germanium Integrated Circuits are sensitive to electrostatic discharge (ESD) and can be damaged by static electricity. Proper ESD control techniques should be used when handling these devices.

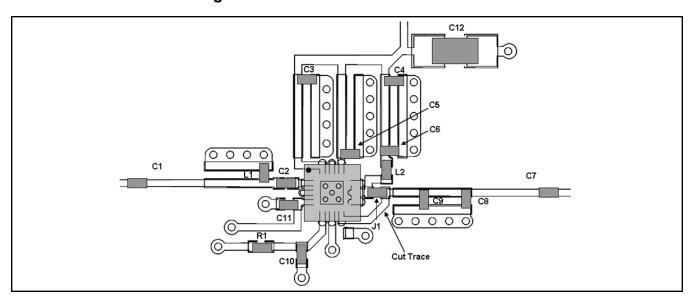
<sup>•</sup> Europe Tel: 44.1908.574.200 / Fax: 44.1908.574.300

Asia/Pacific Tel: 81.44.844.8296 / Fax: 81.44.844.8298
 Visit www.macomtech.com for additional data sheets and product information.

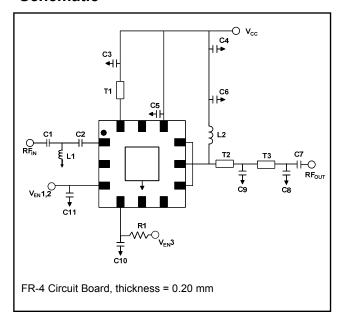


Rev. V2

# **Recommended PCB Configuration**



#### **Schematic**



#### **External Parts List**

Designator	Value	Foot Print	Manufacturer
C1	1000 pF	0402	Murata
C2	18 pF	0402	Murata
C3, C4, C5, C10, C11	0.1 μF	0402	Murata
C6	15 pF	0402	Murata
C7	47 pF	0402	Murata
C8	0.5 pF	0402	Murata
C9	2.7 pF	0402	Murata
L1	2.2 nH	0402	Coilcraft
L2	15 nH	0402	Coilcraft
R1	820 Ω	0402	Panasonic

Frequency = 1905 MHz			
	Impedance	Electrical Length (mils)	
T1	50 Ω	200	
T2	50 Ω	120	
Т3	50 Ω	70	

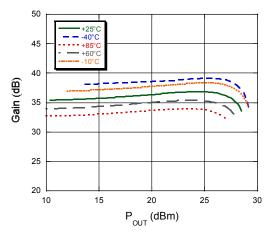
- North America Tel: 800.366.2266 / Fax: 978.366.2266
- Europe Tel: 44.1908.574.200 / Fax: 44.1908.574.300
- Asia/Pacific Tel: 81.44.844.8296 / Fax: 81.44.844.8298
  Visit www.macomtech.com for additional data sheets and product information.



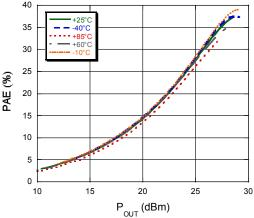
Rev. V2

# Typical Characteristics @ +25°C, -40°C, +85°C, +60°C, -10°C, V<sub>CC</sub> = 3.6 V

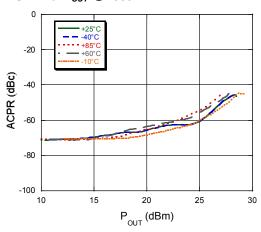
Gain vs. P<sub>OUT</sub> @ 1905 MHz



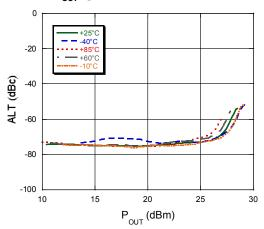
PAE vs. P<sub>OUT</sub> @ 1905 MHz



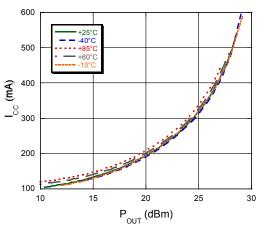
#### ACPR vs. Pout @ 1905 MHz



ALT vs. Pout @ 1905 MHz



#### I<sub>CC</sub> vs. P<sub>OUT</sub> @ 1905 MHz



ADVANCED: Data Sheets contain information regarding a product M/A-COM Technology Solutions is considering for development. Performance is based on target specifications, simulated results, and/or prototype measurements. Commitment to develop is not guaranteed. **PRELIMINARY:** Data Sheets contain information regarding a product M/A-COM Technology

Solutions has under development. Performance is based on engineering tests. Specifications are typical. Mechanical outline has been fixed. Engineering samples and/or test data may be available. Commitment to produce in volume is not guaranteed.

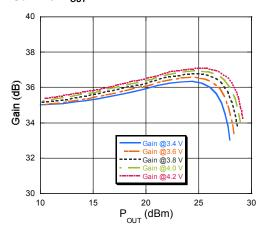
- North America Tel: 800.366.2266 / Fax: 978.366.2266
- Europe Tel: 44.1908.574.200 / Fax: 44.1908.574.300
- Asia/Pacific Tel: 81.44.844.8296 / Fax: 81.44.844.8298 Visit www.macomtech.com for additional data sheets and product information.



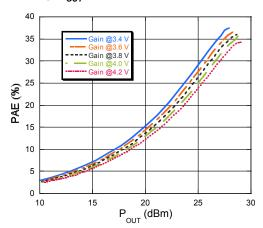
Rev. V2

# Typical Performance Curves, 1905 MHz, V<sub>CC</sub> swept from 3.4 V to 4.2 V by 0.2 steps

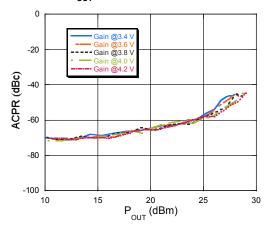
### Gain vs. Pout



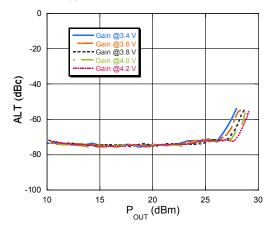
#### PAE vs. Pout



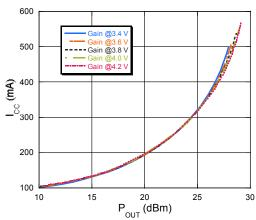
#### ACPR vs. Pout



#### ALT vs. Pout



#### Icc vs. Pout

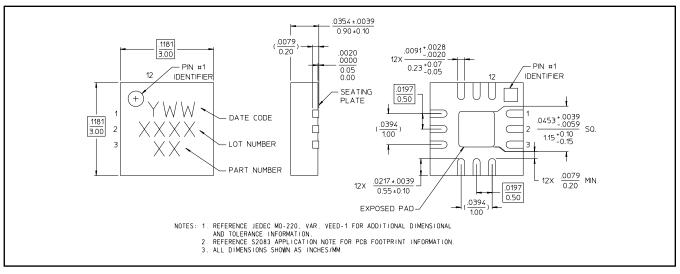


- North America Tel: 800.366.2266 / Fax: 978.366.2266
- Europe Tel: 44.1908.574.200 / Fax: 44.1908.574.300
- Asia/Pacific Tel: 81.44.844.8296 / Fax: 81.44.844.8298 Visit www.macomtech.com for additional data sheets and product information.



Rev. V2

## Lead-Free 3 mm 12-Lead PQFN<sup>†</sup>



<sup>&</sup>lt;sup>†</sup> Reference Application Note M538 for lead-free solder reflow recommendations. Meets JEDEC moisture sensitivity level 1 requirements.

Europe Tel: 44.1908.574.200 / Fax: 44.1908.574.300

Asia/Pacific Tel: 81.44.844.8296 / Fax: 81.44.844.8298 Visit www.macomtech.com for additional data sheets and product information.