

# **SPECIFICATION**

Part No. : **AP.10D.01** 

Product Name : 10mm SMT 25dB Active GPS Patch Antenna

Features : Unique SMT GPS active patch

High performance 25dB LNA

Patented T mounting antenna structure

Ultra low power consumption

RoHS compliant

Photo :



#### **REVISION STATUS**

Version	Date	Page	Revision Description	Prepared	Approved
01	Apr 9 <sup>th</sup> 2008	All	New product	TW Product Centre	Zita Lin
02	Oct 1 <sup>st</sup> 2008	3	Temperature range	Ireland	Dermot O'Shea
02	Oct 23 <sup>rd</sup> 2008	4	Suggested Layout added	Ireland	Dermot O'Shea



## 1.0 Introduction

The AP.10D.01 active GPS patch antenna is the smallest SMT GPS high performance embedded antenna currently available in the world. Using extremely sensitive high dielectric constant powder formulation and tight process control the 10mm x 10mm x 4mm patch antenna is accurately tuned to have its frequency band right at 1575.42MHz for GPS systems. A patented T mounting antenna structure gives high reliability in integration. With a low power consumption two stage LNA , this small active patch has the performance of an ordinary active patch, but at only a quarter of the size. This product is suited to small form factor mobile devices such as GPS Smartphones, Personal Location, Medical devices, Telematic devices and Automotive navigation and tracking. Custom gain, connector and cable versions are available.

## 2.0 Specification

#### **Antenna**

Frequency	1575.42 ± 1.023MHz	
Gain	Typ -3dBic @ Zenith	
Impedance	50Ω	
Polarization	RHCP	
Axial Ratio	Max 4.0dB @ Zenith	
Dimension	10mm x 10mm x 4mm (add 7.3mm depth for vertical PCB)	

### LNA

Frequency	1575.42 ± 1.023MHz	
Gain	Min. 23dB, Typ. 25dB @ 25°C ± 5°C	
Noise Figure	Typ. 1.4dB @ 25°C ± 5°C	
Noise Figure	Max 1.8dB @ 85°C	
Output Impedance	50Ω	
Output VSWR	Max. 2.0	

#### Connection

Connection	SMT via solder pads
------------	---------------------

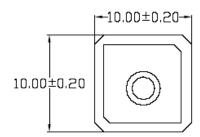


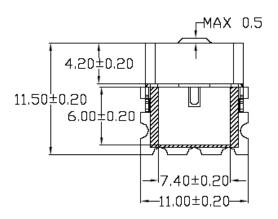
### **Total Specification**

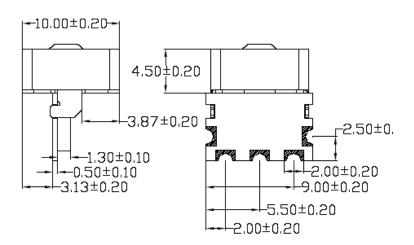
Frequency	1575.42 ± 1.023MHz		
Gain	22 ± 4dBic @ 90°		
Output Impedance	50Ω		
Polarization	RHCP		
Output VSWR	Max 2.0		
Operation	-20°C to + 85°C		
Temperature	-20 C t0 + 85 C		
Storage Temperature	-30°C to + 85°C		
Relative Humidity	40% to 95%		
Input Voltage	Min. 2.7V, Typ. 3.0V, Max. 3.3V		
Current	Typ. 10mA, Max. 13mA		



## 3.0 Technical Drawing







### Unit:mm

